EWING COLE SMMA

Lincoln Public Schools Community Workshop No. 3 January 23, 2018

Today's Agenda

- Educational Programming
- Cost and Market Conditions
- Revised Plan Configuration Strategies
- Discussion & Feedback

Educational Program – Guiding Principles

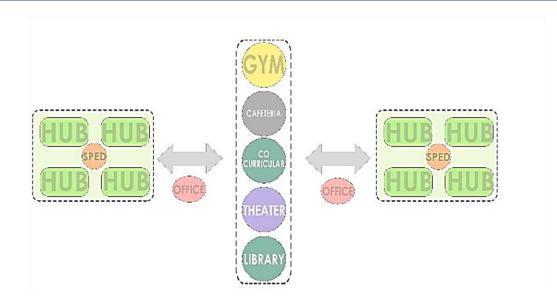
- Create Engaging and Inspiring Learning Spaces
 Foster 21st Century Learning Skills
 Facilitate Communication and Collaboration
 Optimize connection to the Natural Environment
 Plan for Long-term Flexibility
- Accommodate Historic Enrollment Range
- Integrate PreK into the School Building

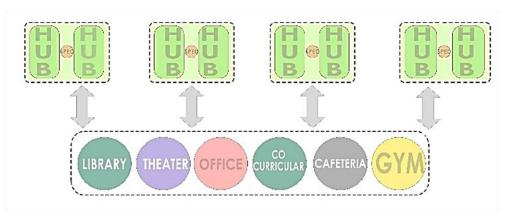
Educational Program - Organization

- 1. Grade Level or Team Teaching Hub Organization
- 2. Hub Definition

4-6 Classrooms, Small Group Learning Break-Out Space, Resource Room Special Education Support

- 3. Specials within School Footprint not embedded within Hubs Art, Science, Music
- 4. School Wide Specials Performing Arts, Media Center/Library, Vocational Technology
- 5. Flexible Use Dining Commons Single Kitchen, Divisible Cafeteria





Educational Program – Key Terms

- Hub a neighborhood comprised of core curriculum, break-out, small group, special education and resource rooms developed around a collaboration space providing for flexible, differentiated learning
- Commons a central multi-use area for dining, presentation, formal and informal learning
- Maker Space a hands-on space to create, prototype and test ideas and projects

Project Update: Context for Current Options Essential Program Changes

Optimal Program – 178,041 SF

- PreK and K Classrooms 1,200 sf
- General Classrooms 900 sf
- PreK 5 Hubs 1,200 sf
- 6 -8 Hubs 1,500 sf
- Science Rooms 1,200 sf
- Resource Rooms 600 sf
- Computer Labs 1,200 sf
- Media Center/Library 4,000 sf

Optimal Program – 178,041 SF

A1 - \$115.6M A2 - \$118.6M

B1 - \$116.7M B2 - \$120.3M

C1 - \$118.6M C2 - \$118.6M



Essential Program – 158,171 SF

- PreK Classrooms 1,100 sf (less100 sf)
- K Classrooms 1,000 sf (less 200 sf)
- General Classrooms 800 sf (less100 sf)
- 3 5 Hubs 1,080 sf (less120 sf and no Hubs in PreK-2)
- 6 -8 Hubs 1,300 sf (less 200 sf)
- Science Rooms 1,050 sf (less 150 sf)
- Resource Rooms –
- 400 sf (less 200 sf)
- Computer Labs 1,080 sf (less 120 sf)
- Media Center/Library- 3,500 sf (less 500 sf)

Essential Program – 158,171 SF

- A1- \$73.6M
- A2 \$83.0M
- A3 \$82.2M
- A4 \$84.8M









B6 - \$95.3M

B7 - \$95.3M

B8 - \$95.8M

B9 - \$100.4M









Essential Program (refined) – 160,971 SF

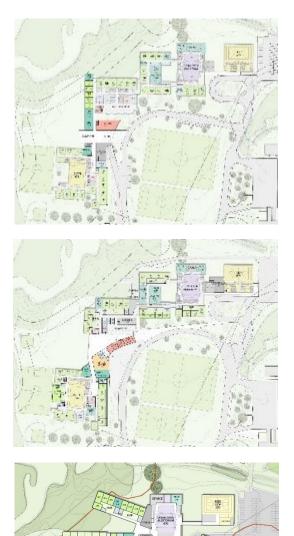
Classrooms increased back to 900 sf

All other spaces remain the same

Essential Program (refined) – 160,971 SF

- A1.1- \$75.0M
- A3.1 \$88.0M
- A3.2 \$89.2M
- A3.3 \$87.8M
- A3.4 \$88.3M

B6 - \$89.8M

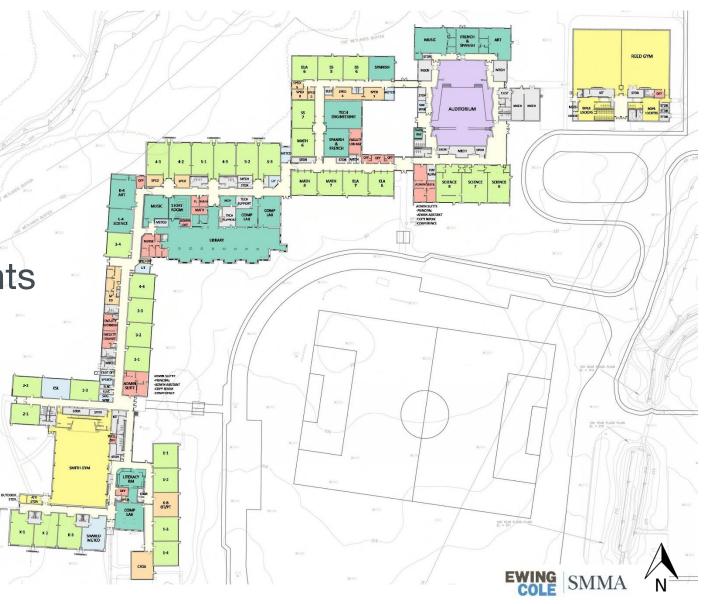


Current Program – 138,464 SF

```
Repair Only - $48.7M
```

Renovation Only - \$59.2M

No educational improvements



Costs and Market Changes

MSBA School Construction Costs

High\$457\$400\$493\$509\$513Low\$330\$319\$337\$351\$428Average\$367\$358\$403\$448\$471
Average \$367 \$358 \$403 \$448 \$471
Escalation -2.5% 12.5% 11% 5%*

Since 2015 there has been a rapid acceleration of costs in the Massachusetts public construction market:

- Booming construction industry in the greater Boston area
- Major labor shortage
- Increased demand for construction materials in the region



for 2019

 Dore & Whittier Study of the Lincoln Schools Final **Report February 6th**, 2015

Option 1b Immediate/Near Term Needs

Cost \$29.2M

This option provides no educational enhancements.

 SMMA/Ewing Cole/Daedalus Projects Conceptual **Design and Costs January 10th**, 2018

Repair Only Option

Cost \$48.9m

This option does not address nor meet the Districts Educational Program.



Factors in Cost Difference

• The D&W study does not include any <u>site improvements</u> to the campus.

The EC/SMMA includes resurfacing (mill & overlay) of existing roads and parking areas, restriping, stormwater management measures, limited landscape improvements and modifications to existing utility infrastructure.

 The D&W study does not include the cost for <u>phasing and/or temporary</u> <u>accommodation</u> of student during renovation of the building.

The EC/SMMA study includes an allowance to accommodate student temporarily during the repairs/renovation of the existing building.

• The D&W cost assumed a <u>construction start date</u> of November 2015.

The EC/SMMA study assumes construction start date in the second quarter of 2020. The current costs include the estimated actual and projected escalation from 2015 to 2020.



Current Options

Site Program



Tree Health & Quality Map



Tree Legend Good health - high quality to campus

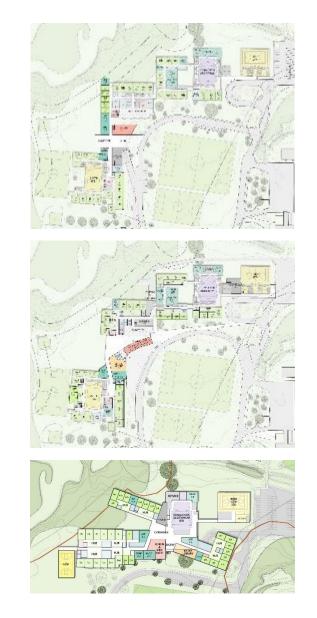
> Good health - small or ornamental, could be relocated or replaced

Fair health – some failing branches, or signs of rot, but retains shape and value to campus

Poor health – significant dieback, major limbs lost, or heavily diseased; likely removed in 5-10 years

Current Options

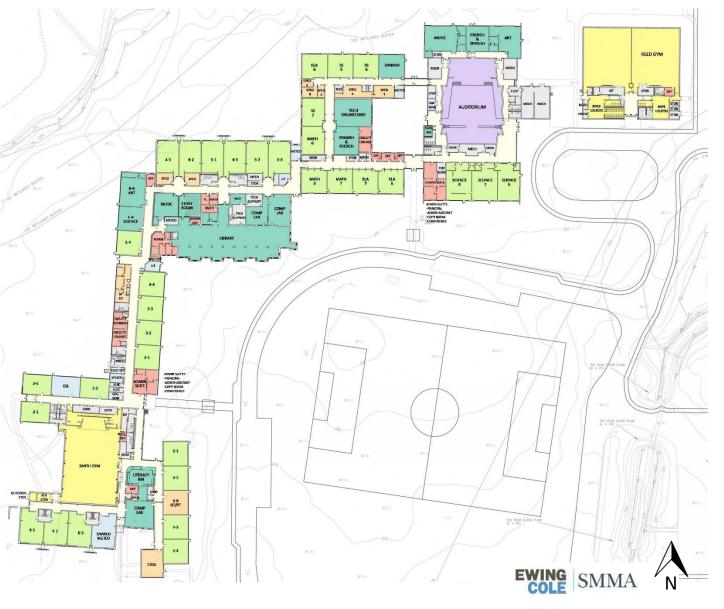
Repair Only -	\$48.7M
Renovation Only -	\$59.2M
Option A1.1-	\$75.0M
Option A3.4 -	\$88.3M
Option B6 -	\$89.8M



Current Program – 138,464 SF

Repair Only - \$48.7M

Renovation Only - \$59.2M



Repair Only - \$48.7M

- No Educational Improvements
- New HVAC, Plumbing and Electrical Systems
- New Fire Sprinkler System
- Accessibility and Building Code Upgrades- Site and Building
- Roof Replacement and Code Required Structural Upgrades
- Replace Original Uninsulated Windows
- Minimal Site Improvements



Renovation Only - \$59.2M

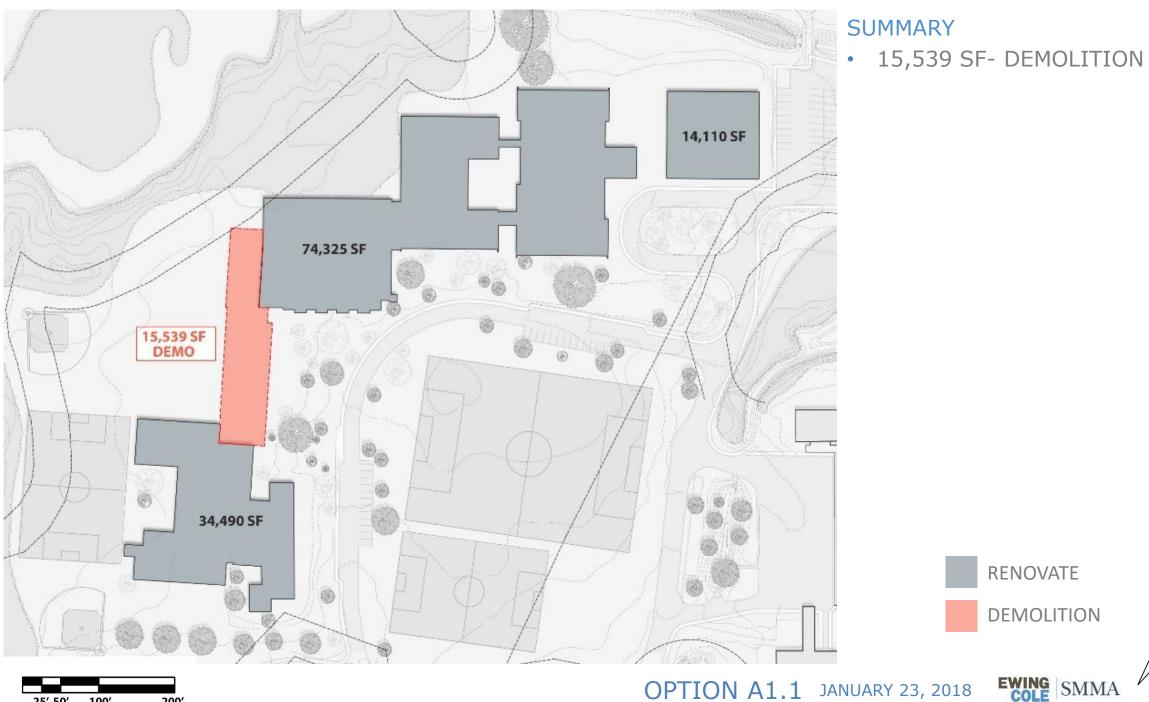
- No Educational Improvements
- New HVAC, Plumbing and Electrical Systems
- New Fire Sprinkler System
- Accessibility and Building Code Upgrades- Site and Building
- Roof Replacement and Code Required Structural Upgrades
- Replace All Existing Windows
- Moderate Site Improvements
- New Interior Finishes
- New Smith Boiler Room

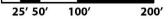


Program Impacts – Current Options

- Essential Program Three fewer Classrooms than existing Limits expansion near term
- No Hub spaces in Repair, Renovation and A1.1 Options
- No Hub spaces for PreK-2 Grades in Options A3.4 and B6
- No combined central Kitchen and Dining Commons in Repair and Renovation Options
- No new playing fields in Repair, Renovation, A1.1 and A3.4 Options
- Access to the Loading Dock reduces green space in A1.1 and A3.4 Options

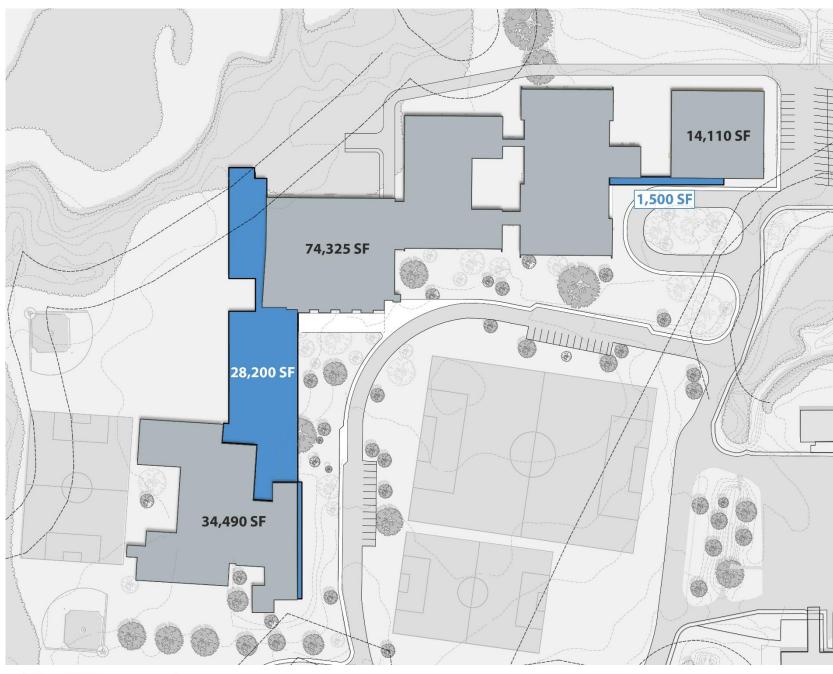
Option A1.1







N



25' 50' 100'

200'

SUMMARY

• 29,700 SF New Additions

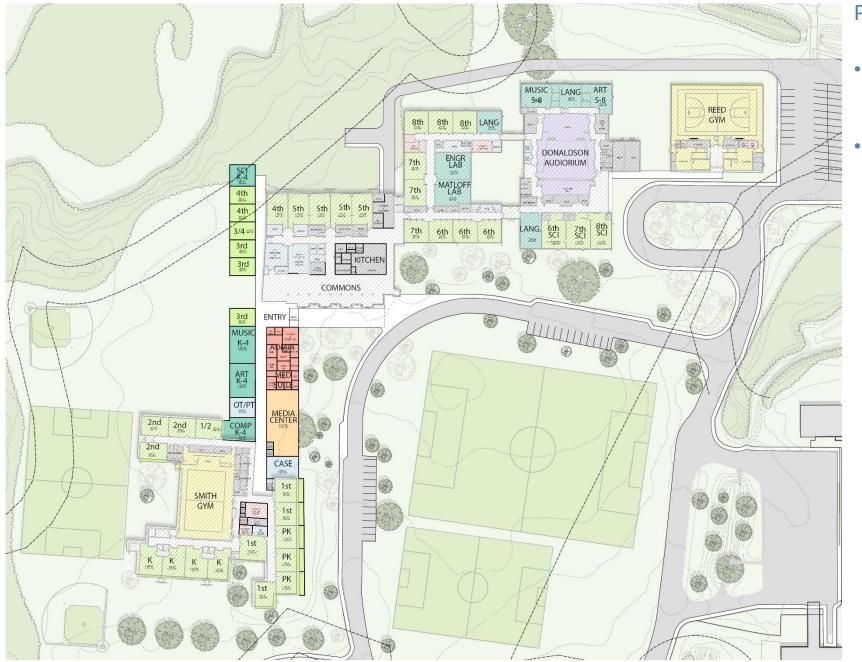
EDUCATIONAL ENHANCEMENTS

- Central Dining Commons + Full Kitchen
- New Consolidated
 Administrative Suite
- New 3rd and 4th Grade
 Classrooms
- New shared K-4 support (Art, Science, Music)
- New Media Center/Library
- New Connection to Reed Gymnasium
- Renovate balance of existing facility



RENOVATE

OPTION A1.1 JANUARY 23, 2018



PROGRAM DEFICIENCIES

- No Breakout Space (Hubs) for Grades 3 through 8
- Limited Small Group Instruction/ SPED Space Improvements

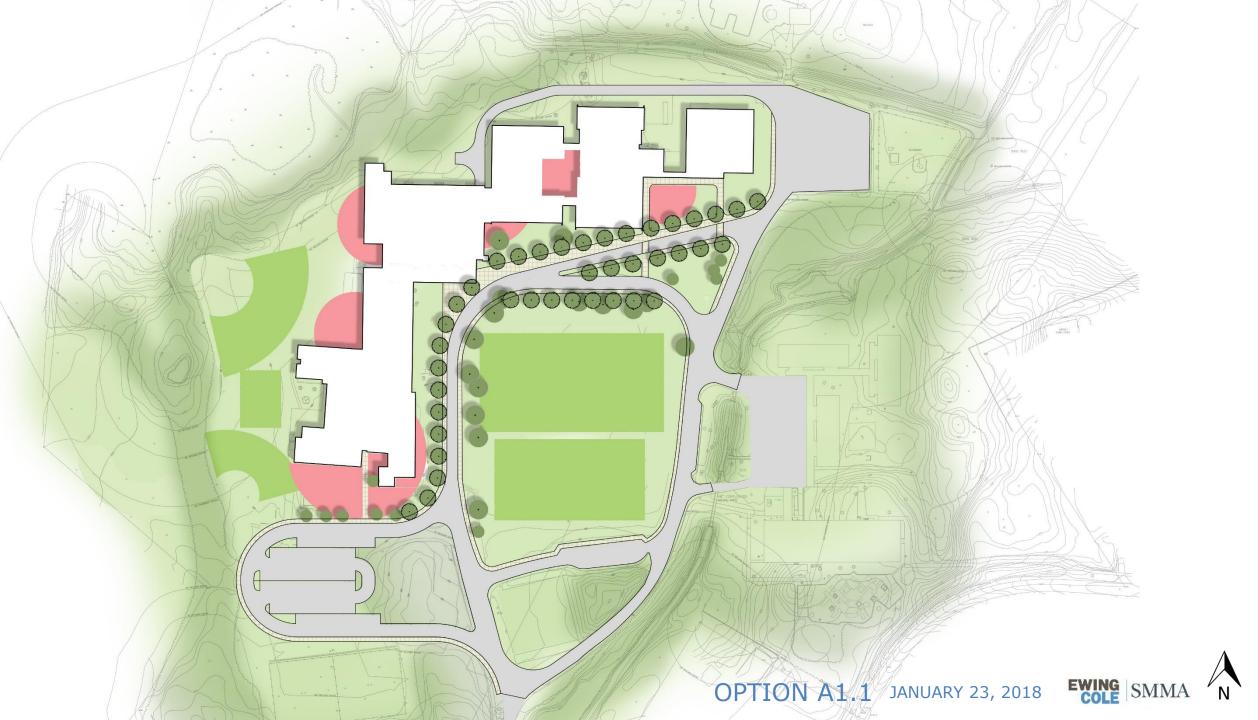


EWING |SMMA

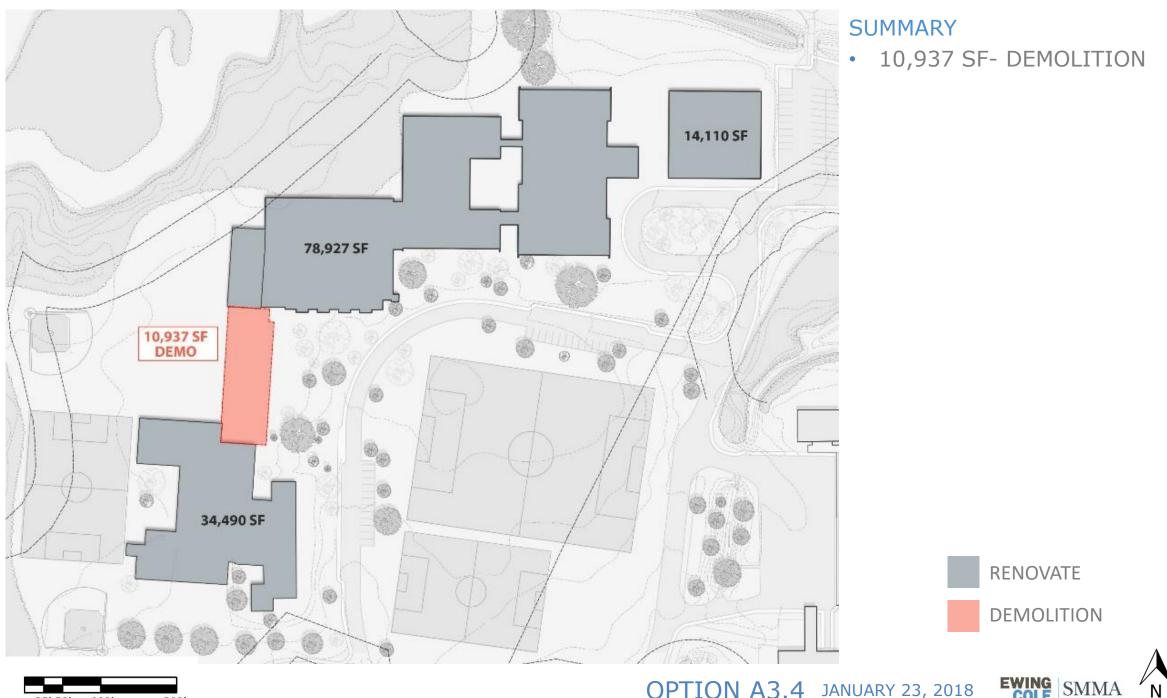
Ν

25' 50' 100' 200'

OPTION A1.1 JANUARY 23, 2018

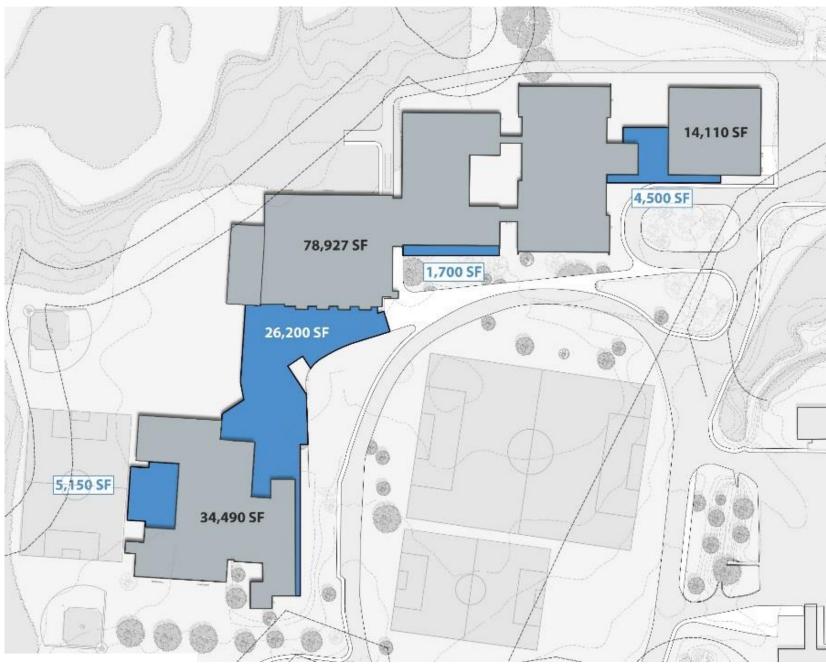


Option A3.4



25' 50' 100' 200' OPTION A3.4 JANUARY 23, 2018

EWING SMMA



SUMMARY

• 37,550 SF New Additions


EDUCATIONAL ENHANCEMENTS

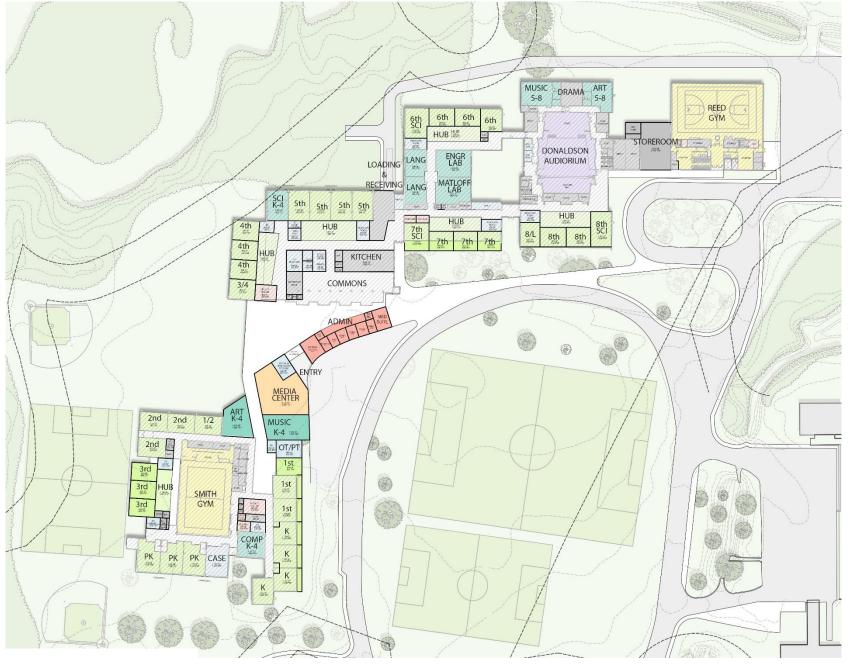
- Central Dining Commons + Full Kitchen
- New Consolidated Administrative Suite
- New 3rd Grade Classrooms
- New shared K-4 support (Art, Music)
- Breakout Spaces (Hubs) for Grades 3-8
- Improved Small Group Instruction/ SPED
- New Connection to Reed Gymnasium


RENOVATE



OPTION A3.4 JANUARY 23, 2018









OPTION A3.4 JANUARY 23, 2018

EWING SMMA

Ν

OPTION A3.4 JANUARY 23, 2018 EWING SMMA

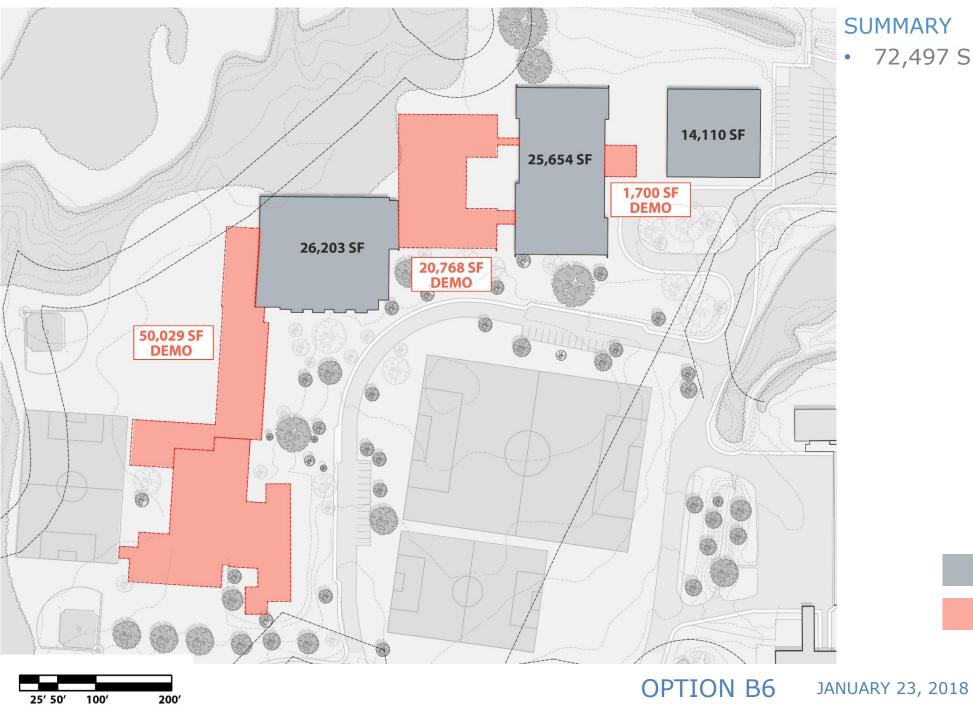




OPTION A3.4 JANUARY 23, 2018



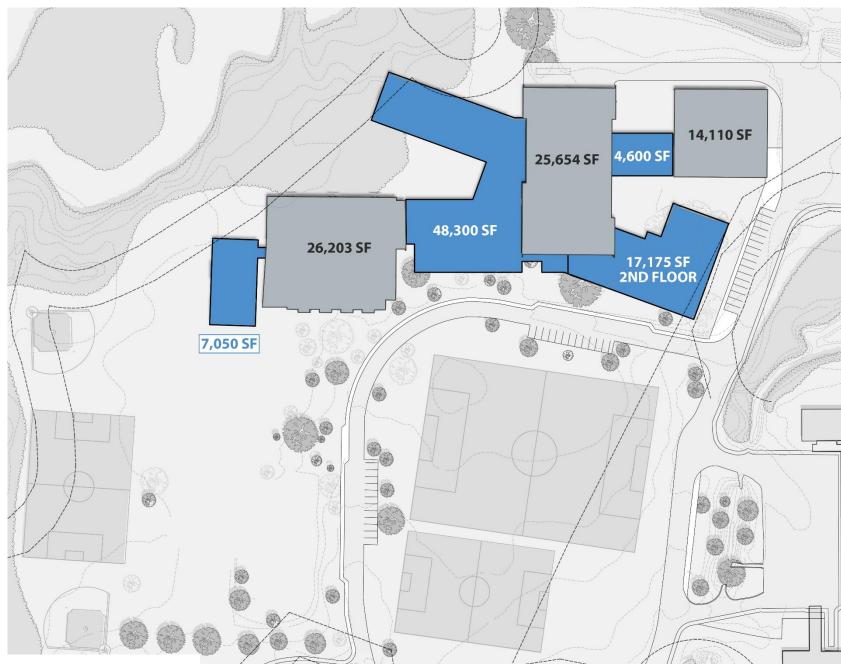
Option B6



72,497 SF- DEMOLITION

RENOVATE DEMOLITION

EWING SMMA N



SUMMARY

• 77,125 SF New Additions


EDUCATIONAL ENHANCEMENTS

- New Dining Commons + Full Kitchen
- New Consolidated Administrative Suite
- Select New Classrooms in Lower School
- New shared K-4 support (Art, Science, Music)
- Breakout Spaces (Hubs) for Grades 3-8
- Improved Small Group Instruction/ SPED
- New Connection to Reed Gymnasium

RENOVATE

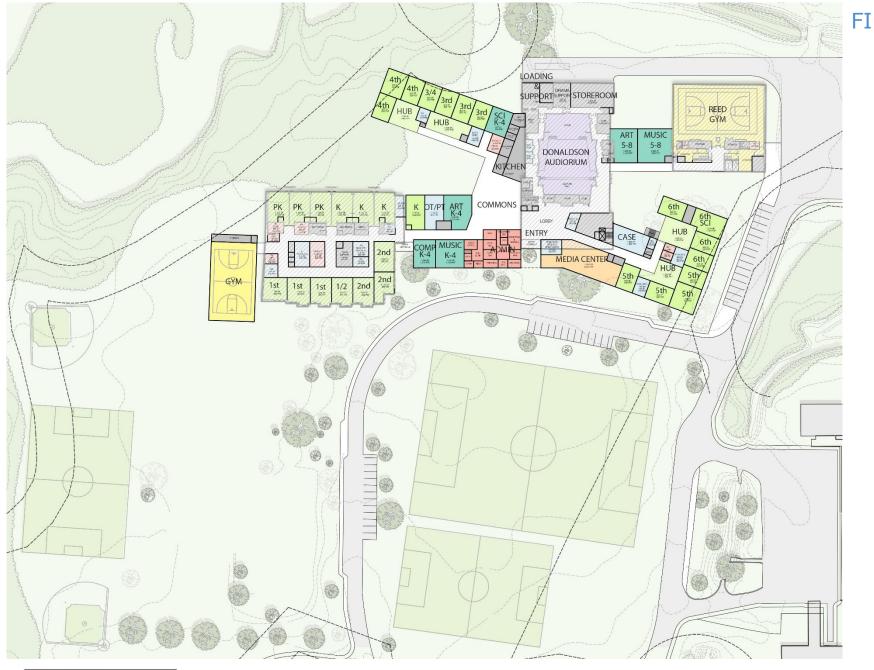
NEW CONSTRUCTION

EWING SMMA



OPTION B6

JANUARY 23, 2018



25' 50' 100'

200'

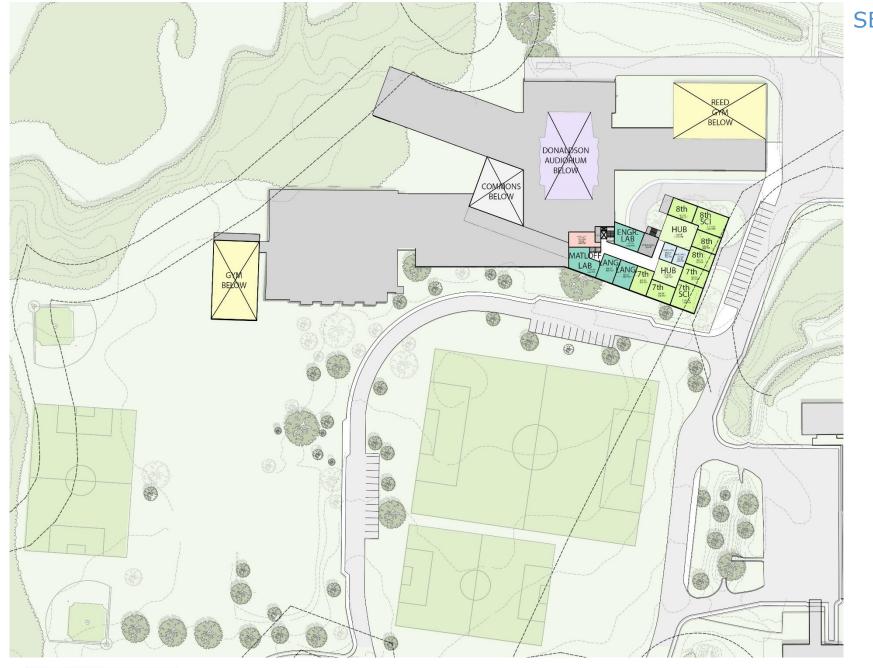


JANUARY 23, 2018 **EWING** SMMA


Ν

OPTION B6

FIRST FLOOR PLAN







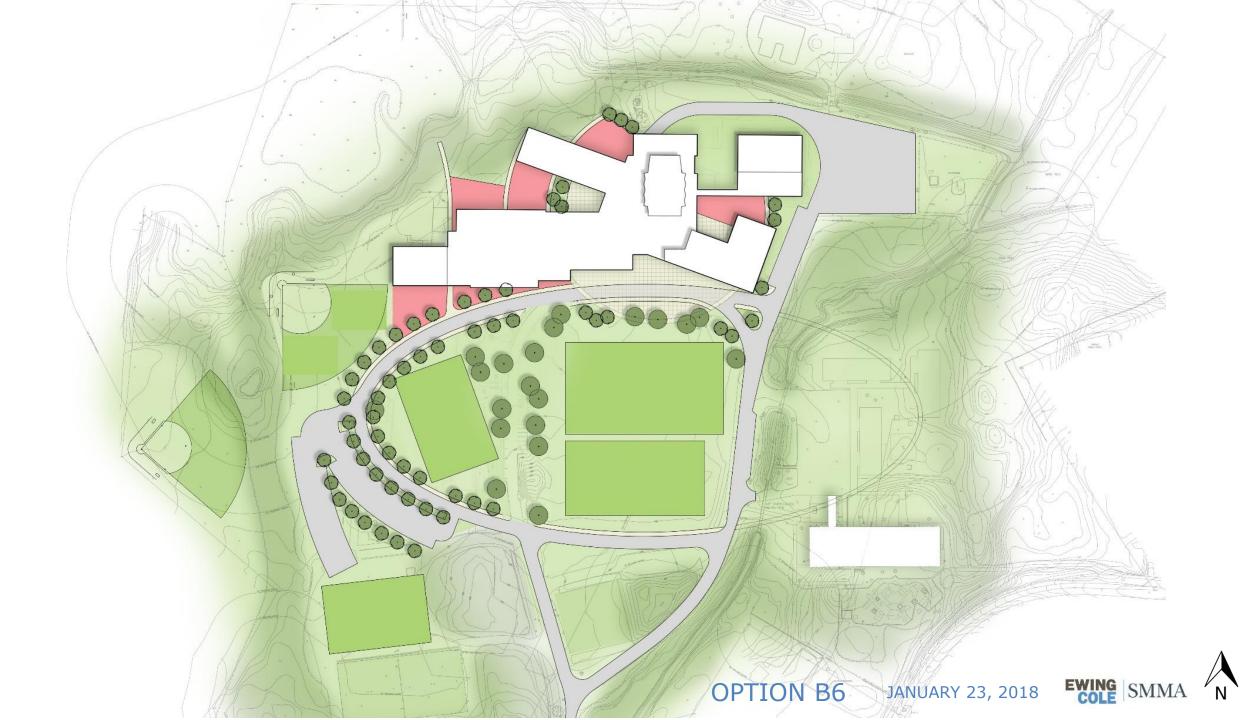
25' 50' 100' 200'

OPTION B6

JANUARY 23, 2018

EWING |SMMA

Ν






OPTION B6 JA

JANUARY 23, 2018

EWING SMMA

Current Options

Repair Only -	\$48.7M
Renovation Only -	\$59.2M
Option A1.1-	\$75.0M
Option A3.4 -	\$88.3M
Option B6 -	\$89.8M




EWING COLE SMMA

Clarifying Questions?

Breakout Session

- If you were choosing today, which option would you pick? Why?
- 2. Which three options appeal to you the most? Why?
- 3. How would you rank the options?1 is your favorite, 5 the least...





- Perform Energy Performance Analysis of each option
- Develop Renovation-Only variations
- Continue to refine A1.1, A3.4 and B6 options
- Community Workshop in March
- Prepare for Town Meeting June 9, 2018



Thank you